Guideline for Online Application to Ajou International Summer School

<AJOU International Summer School, AISS>

1. Fill out your Name, Date of Birth and E-mail address and Click Enter.

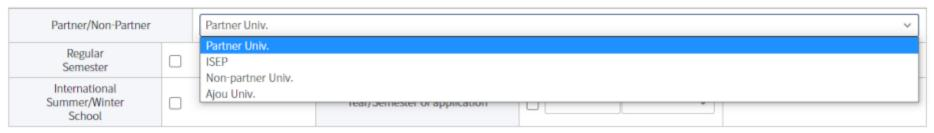
As this information will be used for the further contact, please write the correct information. It should be exactly same with the information on your passport.

Application for Incoming Exchange Student

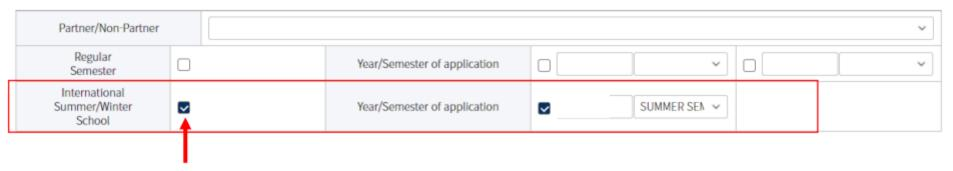
Name(Family / Given)	Family	Last Name	Given	First Name	
Date of Birth(YYYYMMDD)	(ex:1990/12/31)				
E-mail					
ENTER					

2. Admission Information

Choose one from 'Partner/ISEP/Non-Partner'



- ② Click a regular semester box if you are applying for an exchange student program on the regular semester(Spring/Fall). Click an International Summer/Winter School box if you are applying for an Ajou International Summer/Winter School. In case you are applying for both summer/winter and regular semester, please click both.
- 3 Type the of year (2024) of you are applying and choose a semester (SUMMER SEMESTER).



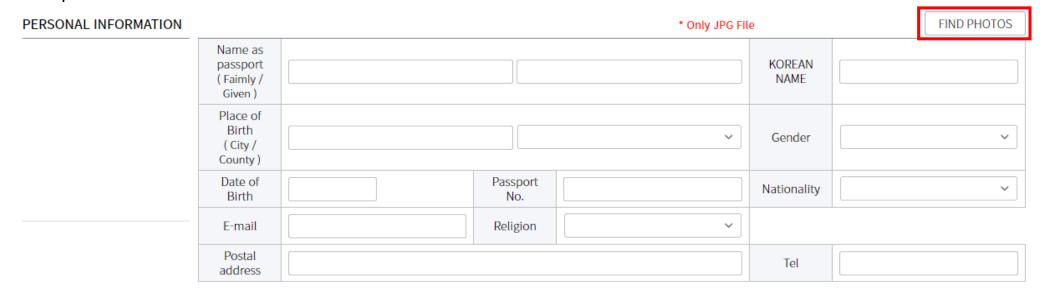
Check here and put Year (2024) and Summer Semester

3. Personal Information

Fill out all the information and click 'Find Photos' button and upload your face photo.

This picture will be used for your student ID card at Ajou. Please show front of your face with white background.

The picture should be less than 200KB in JPEG format.



4. Emergency Contact

Your family, friend or your home university coordinator could be find as far as we can reach them properly in case of emergency.

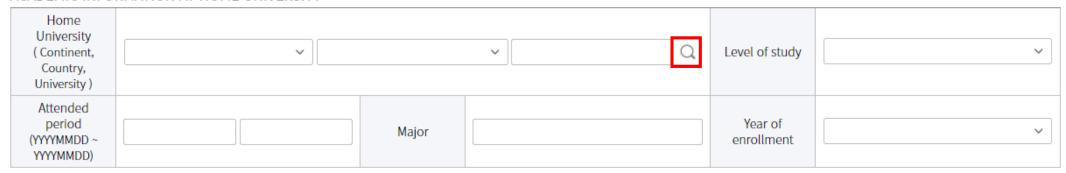
EMERGENCY CONTACT



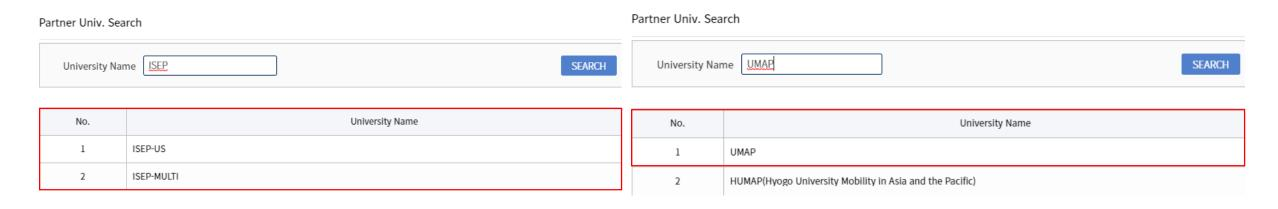
5. Academic Information at Home University

If your home university does not appear on the list, please contact the incoming coordinator at incoming@ajou.ac.kr.

ACADEMIC INFORMATION AT HOME UNIVERSITY



For students who are applying from ISEP or UMAP, please search the partner university as below.



6. Home University Information

Please fill out the correct information because your home coordinator will be the main person whom we are contacting for the application, admission procedure. After the semester, the transcript will be sent to this address. (Transcript for ISEP application will be sent to ISEP central)

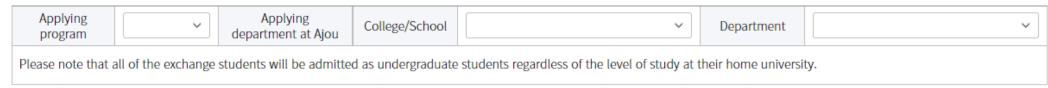
HOME UNIVERSITY INFORMATION



7. Application Information

Please choose a major that is identical or similar to your major at home university.

APPLICATION INFOTMATION



8. Required Documents

Please upload: 1. Self-Introduction(A4 1 page), 2. Passport Copy, 3. Transcript, 4. Health Checkup The forms for Self-Introduction and Health Checkup can be downloaded when you click 'Download'. The scanned file of a transcript and a passport copy should be in JPEG or PDF format.

REQUIRED DOCUMENTS

Self- Introduction	Required	FILE SELECTION	Guide Download	DOWNLOAD
Passport Copy	Required	FILE SELECTION		
Transcript	Required	FILE SELECTION		
Health Checkup	Required	FILE SELECTION	Guide Download	DOWNLOAD
Bachelor's degree certificate (for postgradua tes only)	Optional	FILE SELECTION		

Please upload: 1. Self-Introduction(A4 1 page), 2. Passport Copy, 3. Transcript, 4. Health Checkup

** For Online Ajou International Summer School

- 1) Self-Introduction, Passport Copy, Transcript are REQUIRED.
- 2) Health Checkup is not required, however, the application can only be completed when all the parts are filled out.
- 3) So please put the Self-Introduction file in the Health Checkup section.

9. Answer the following 3 questionnaires

QUESTIONNAIRE

Why did you choose to study in Korea?	Other (Specify)
Why did you choose to study at Ajou University?	Other (Specify)
How did you know Ajou University's international program?	Other (Specify)

10. Submit the Application


Click 'Save' on the top of the web page first and then click 'Submit Application' to complete your online application.

Before you click the submit button, you can save and modify your application, but after submission, *it cannot be modified*.

Regarding the online application, please contact <u>iss@ajou.ac.kr</u> for information.

11. Personal Information Collection and Usage Agreement

Please read the terms and conditions carefully. The information is collected and used for the mentioned reasons only.



12. Apply for the AISS scholarship

If you go to the 'How to Apply' tab on our website (https://www.ajou.ac.kr/oia/incoming/aiss-apply.do), you will find the page below at the bottom.

Please click the button inside the red rectangular box below to fill out the Scholarship Application Form. (https://url.kr/m2nqyw)


AISS Scholarship Application

AISS Scholarship

- ▶ Partner Scholarship (from partner universities) : 50% of tuition fees
- ▶ Non-Partner Scholarship (from non-partner universities) : 30% of **tuition fees**
- ► Early-Bird Scholarship (Provided to students who have applied by April 15th) : 30% of Activities fees

AISS Scholarship Application Form

APPLY NOW for the Partner/Non-Partner Scholarship



Scholarship Application Deadline: Friday, May 10, 2024 (KST)